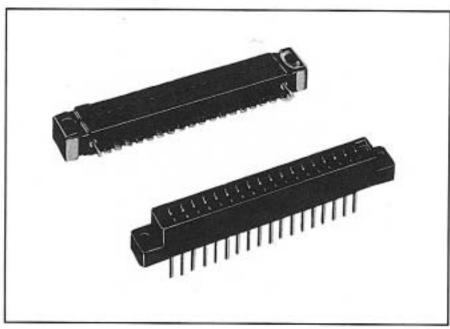
133/143 series commercial and industrial printed circuit connectors



133 series dimensions

No. of Contact Positions	A Max.	B Ref.	C Ref. 0.781 (19.84)	
6	1.852 (47.04)	1.531 (38.89)		
10	2.477 (62.92)	2.156 (54.76)	1.406 (35.91)	
12	2.790 (70.87)	2.468 (62.69)	1.718 (43.64)	
15	3.257 (82.73)	2.937 (74.60)	2.187 (55.55)	
18	3.727 (94.67)	3.406 (86.51)	2.656 (67.46)	
22	4.352 (110.54)	4.031 (102.39)	3.281 (83.38)	

specifications

operating voltage: 600 VAC (RMS) at

sea level

current rating: 5 amps

dielectric material: industrial type blue-mineral-filled diallyl phthalate per

MIL-M-14 Type MDG.

dielectric resistance: 5000 megohms

min.

contact material: 133 series-brass, 143 series-phosphor bronze and copper

alloy.

contact plating: standard .000020 (0.000508) min. gold over nickel contact resistance: 25 millivolts at

rated current

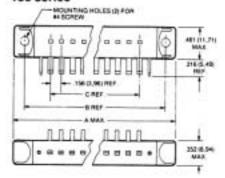
board thickness: 133 series - male plug adapters for pc boards, especially useful in situations involving other than normal 1/16 (1,57) thick boards 143 series - .054 (1,37 to .070 (1,78) pc

board or 133 series plugs guide pin material: zinc plated brass

end cap material: stainless steel

(passivated)

133 series



ALL DIMENSIONS REFERENCE ONLY

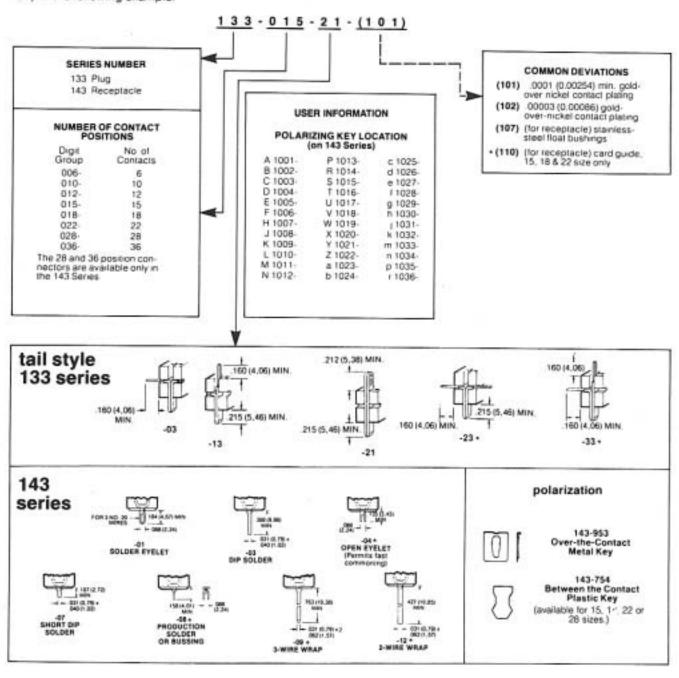


133/143 series commercial and industrial printed circuit connectors (cont.)

.156" (3.96) contact centers

order information

To order the 133/143 series connector required, put the part number together as per the following example:



^{*}Non-stocking item — Consult factory for delivery.



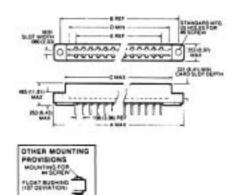
133/143 series commercial and industrial printed circuit connectors (cont.)

143 series dimensions

No. of Contacts Positions	A Mex.	B Ref.	C Max.	D Min.	E Ref.
6	1.784 (45.31)	(38.96)	1.242 (31.55)	1.093 (27.76)	.781 (19.84)
10	2.411 (61.24)	2.156 (54.76)	1.870 (47.49)	1.719 (43.66)	1.406
12	2.724 (69.19)	2.468 (62.69)	2.181 (55.40)	2.031 (51.59)	1.718 (43.64)
15	3.194 (81.13)	2.937 (74.60)	2.650 (67.31)	(63.60)	2.187 (55.55)
18	3.664 (93.07)	3.406 (86.51)	3.120 (79.25)	2.968 (75.36)	2.656 (67.46)
22	4.291 (108.99)	4.031 (102.39)	3.747 (95.17)	3.593 (91.26)	3.281 (83.34)
28	5.227 (132.77)	4.968 (126.19)	4.683 (118.95)	4.529 (115.04)	4.219 (107.16)
**36	6.477 (164.51)	6.210 (157.73)	5.928 (150.57)	5.772 (146.60)	5.460 (138.68)

"36 card slot contains two .056 (1.42) barriers: one between contacts N & P, and one between contacts b & c.

143 series



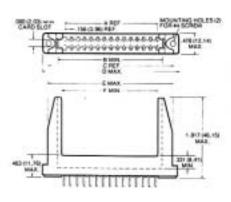
143 series commercial and industrial connectors – card guide connectors (110) deviation (special order)

Card guides extend 1¾6" (34,92 mm) above main body of connector. These integral card guides provide positive alignment in blind installations and prevent board rocking. Has .100 (2,45 mm) more block width than standard 143 line. Available in 15, 18 and 22 position sizes with slots between contacts for plastic keys (P/N 143-754) to permit polarization without loss of contacts.

order information

For blue mineral-filled diallyl phthalate insulator, order 143-OXX-XX (110).*





dimensions

POSITIONS	A REF.	B MIN.	C REF.	D MAX.	E MAX.	F MIN.
15	2.184 (55,47)	2.500 (63,50)	2.934 (74.52)	3.201 (81,31)	2.941 (74.70)	2.250 (57.15)
18	2.652 (67,36)	2.968 (75,39)	3,406 (87,51)	3.664 (93.07)	3.404 (86,46)	2.728 (69.29)
22	3.276 (83,21)	3.593 (91,26)	4.031 (102,39)	4.291 (108,99)	4.031 (102.38)	3.350 (85.09)

"Non-stocking item — Consult factory for delivery.



Card Edge

Contact Configurations and Types	Shell Styles	Contact, Shell Materials and Latching Mechanisms	Ratings		
133/143 Series					
6 to 28 Contacts. Commercial and industrial 133 series: male plug adapters for PC boards.		Contact material: 133 series-brass. 143 series-phosphor bronze and copper alloy. Contact plating: .000020 (0.000508) min. gold.	600 VAC (RMS) at sea level. 5 amps.		
	A CONTRACTOR OF THE PARTY OF TH	Contact resistance: 25 millivolts at rated current over nickel. Dielectric material: blue- mineral filled diallyl phthalate per MIL-M-14 Type MDG. Guide pin material: zinc- plated brass. End cap material: stainless steel (passivated).			
Special order available in 15, 18 and 22 position	nectors	Integral card guides provide positive alignment			
sizes.		in blind installations and prevent board rocking.			
225 Series					
6 to 43 Contacts. Commercial, industrial and military qualified.		Bifurcated contacts. Contact Materials Commercial: phosphor bronze plated .000020 (0.000508) min. gold over nickel. Industrial and military: all beryllium copper, except phosphor bronze for bridged contact with one tail. Dielectric materials Commercial: electrical grade phenolic, black. Industrial and military (QPL): glass-fiber reinforced diallyl phthalate type SDG-F per MIL-M- 14.	MIL-C-21097 21. 600 VAC (RMS) at sea level. 150 VAC (RMS) at 70,000 feet. 5 amps. UL Listed.		